


# White Paper Unlocking Creativity For Young Explorers in Robotics

By NewAgeRobots



# **INTRODUCTION**

In today's rapidly evolving technological landscape, fostering an early interest in STEM (Science, Technology, Engineering, and Mathematics) fields is paramount. As the digital age continues to shape our world, equipping children with the necessary skills to navigate and thrive in this environment becomes increasingly essential. One exciting and effective way to introduce children to the wonders of technology and engineering is through robot kits tailored specifically for their age group. Robot kits for children offer a hands-on approach to learning, combining education with entertainment in a way that captivates young minds.





# **OVERVIEW**

"Exploring Robot Kits for Children" is a concise guide introducing parents, educators, and enthusiasts to the world of engaging STEM learning through hands-on robot kits. It showcases popular examples like LEGO Mindstorms, Makeblock, highlighting their educational benefits and suitability for different age groups. This paper aims to inspire curiosity, foster creativity, and develop essential skills in young learners through the exciting realm of robotics.

# **Educational Benefits**

Robot kits for children are not just toys; they are educational tools that unlock a world of learning opportunities. Here's how:

**1. Hands-on Learning:** Instead of passively absorbing information, children engage actively with STEM (Science, Technology, Engineering, and Mathematics) concepts. They assemble components, troubleshoot issues, and witness cause-and-effect relationships firsthand.

**2. Fostering Creativity and Innovation**: Robot kits encourage children to unleash their creativity. From brainstorming ideas to customizing their robots, kids have the freedom to explore their imagination. This process of creative problem-solving prepares them to tackle real-world challenges.

**3. Developing Problem-Solving Skills:** Working with robot kits challenges children to overcome obstacles. Whether it's debugging a program or optimizing a design, they learn to approach problems systematically, analyze information, and devise effective solutions.

**4. Enhancing Computational Thinking:** Through programming and controlling their robots, children develop computational thinking skills. They learn to break down complex problems, sequence instructions, and anticipate outcomes – foundational skills for computer science and coding.

**5. Bridging Theory and Practice:** Robot kits provide a tangible context for learning abstract STEM concepts. Children gain a deeper understanding of principles such as physics and electronics as they see how they apply in the real world.

3



In conclusion, robot kits offer a rich educational experience that moves beyond rote memorization. Through hands-on exploration, creative problem-solving, and collaborative teamwork, children develop essential skills and competencies. From fostering creativity to promoting critical thinking, robot kits empower children to become confident, competent, and curious learners, preparing them for the challenges of tomorrow.

## **Popular Robot Kits**

### Makeblock




Makeblock offers a range of robot kits suitable for children of different ages and skill levels. Makeblock robot kits typically include modular components such as sensors, motors, structural parts, and electronic modules, providing children with the tools they need to bring their robotic creations to life. These components are designed to be easy to assemble and compatible with each other.With Makeblock kits, children can build a wide variety of robots, including vehicles, animals, and humanoid robots, and explore concepts such as mechanics, electronics, and robotics.



### **Intuitive Build and Programming Processes:**

- Makeblock prioritizes an intuitive approach to both building and programming.
- Step-by-step instructions accompany the kits, guiding children through the assembly process seamlessly.
- Additionally, Makeblock provides user-friendly programming software like mBlock, which is based on Scratch.
- mBlock software offers a gentle introduction to coding for beginners, with its drag-and-drop interface.
- Children can easily create sequences of actions and behaviors for their robots by arranging programming blocks.
- Despite its simplicity, mBlock also caters to more experienced users, offering advanced capabilities for further exploration.

### **Robotic Arm**





Robotic Arm, Completely Programmable and controllable through PC. PCsoftware allows an easy to use interface for movements and programming sequences. Once the sequence is generated you can generate C code for Arduino or Rhino Robot Control Board directly from the software. This code can be directly used in Arduino or Quick C IDE and modified further for extra functions.You can also control it through Rhino Robot ControlBoard, Arduino or any other microcontroller capable of driving 5 RC Servos.With an optional Bluetooth module mounted on the servo controller pcb - you can control the arm wirelessly over bluetooth from your PC. Apart from the arm you can also connect extra servos to the controller.


#### **Steps in Programming a Robotic Arm:**

**Language Selection**: Choose a suitable programming language (C/C++, Python, Blockly, ROS) based on task complexity and programmer familiarity.

Understanding Control System: Gain thorough knowledge of the robotic arm's control system, including motors, sensors, communication interfaces, and feedback mechanisms.Code Development: Write code specifying arm movements, including joint angles, end effector position, and gripper operation.

Advanced Functionality: Implement control algorithms for trajectory planning, inverse kinematics, or feedback control loops as needed for optimizing performance and ensuring smooth operation.

### Humanoid Robot





A humanoid robot represents a pinnacle of engineering achievement, meticulously designed to closely emulate the physical form and capabilities of a human being. With its bipedal structure, articulated limbs, and advanced sensory systems, a humanoid robot possesses the remarkable ability to navigate and interact with its environment in a manner reminiscent of humans.

#### **Key Features:**

**Bipedal Structure:** Humanoid robots typically feature a bipedal structure, allowing them to stand and move in a manner similar to humans, enabling them to navigate diverse environments with agility and flexibility.

**Articulated Limbs:** Equipped with articulated limbs and joints, humanoid robots are capable of performing a wide range of dexterous movements and gestures, enabling them to manipulate objects and interact with the world around them with precision.

**Sophisticated Sensory Systems:** Humanoid robots are integrated with advanced sensory systems, including cameras, LiDAR, and touch sensors, enabling them to perceive their surroundings, recognize objects and people, and navigate autonomously in complex environments.

**Technological Advancements:** With the integration of cutting-edge technologies such as sensors, actuators, and artificial intelligence algorithms, humanoid robots possess the capability to make informed decisions, adapt their behavior, and interact intelligently with humans and their surroundings.

**Programming Methods:** Humanoid robots offer various programming methods to control their actions and behaviors. These methods may include:

**Graphical Programming Interfaces**: User-friendly graphical programming interfaces allow users to create programs by arranging blocks representing different commands and actions. This approach is particularly suitable for beginners and younger learners.

**Scripting Languages:** Advanced users and programmers can utilize scripting languages such as Python to develop more complex algorithms, implement sophisticated behaviors, and integrate with external systems and devices.

### Ozobot



Ozobot is a dynamic educational tool designed to introduce children to the exciting world of coding and programming. With its compact size and interactive capabilities, Ozobot offers a hands-on approach to learning, captivating young minds with its ability to navigate through lines and execute commands. Whether in classrooms or at home, Ozobot serves as a gateway to the fundamentals of STEM education, fostering creativity, problem-solving skills, and computational thinking in children of all ages.

#### **Key Features:**

**Interactive Learning:** Ozobot engages children in interactive learning experiences, making coding and programming concepts accessible and enjoyable.

**Multiple Programming Methods:** Children can program Ozobot using color-coded markers or a graphical programming interface, catering to different learning styles and skill levels.

**Line Following:** Ozobot follows lines drawn on paper or screens, executing commands based on the color combinations it detects, teaching basic programming logic.

**Core Concepts:** Through Ozobot, children learn essential programming concepts such as sequencing, loops, conditionals, and problem-solving skills.

Educational Applications: Ozobot is widely used in educational institutions like schools and libraries, as well as at home, to introduce STEM concepts in a fun and engaging manner.

**STEM Education Tool**: Ozobot is a valuable tool for promoting STEM education, inspiring curiosity and interest in science, technology, engineering, and mathematics from an early age.

**Positive Engagement:** Ozobot's interactive nature fosters a positive attitude towards technology and coding, encouraging children to explore and experiment with programming concepts.



Versatile Learning Platform: With its versatility, Ozobot adapts to various educational settings and curriculum objectives, enhancing learning experiences for children worldwide. Elegoo Smart Car



The Elegoo Smart Car is a dynamic robotics kit designed to provide enthusiasts and beginners with an engaging introduction to the world of robotics and programming. With its versatile design and educational components, the Elegoo Smart Car offers a hands-on approach to learning, empowering users to build and customize their own robotic vehicles while exploring fundamental concepts in electronics, programming, and sensor integration.

#### **Key Features:**

**Versatility:** The Elegoo Smart Car kit serves as a platform for building and customizing various robotic vehicles, offering users the opportunity to explore different configurations and functionalities.

**Learning Platform:** It serves as an educational tool for teaching robotics, electronics, and programming concepts, making it suitable for users of all skill levels, including beginners and hobbyists.

**Arduino Compatibility**: The kit is compatible with Arduino microcontrollers, allowing users to program and control their robotic vehicles using the Arduino IDE, expanding their programming skills and knowledge.



**Sensor Integration**: Equipped with various sensors such as ultrasonic sensors, line-following sensors, and infrared sensors, the Elegoo Smart Car enables users to implement advanced functionalities such as obstacle avoidance and line following.

**Remote Control:** It can be controlled remotely via Bluetooth or RF communication, providing users with the flexibility to operate their robotic vehicles wirelessly and experiment with different control methods.

### **DJI Robomaster**



The DJI RoboMaster is an innovative robotics platform that seamlessly blends cutting-edge technology with educational value, offering users an immersive and captivating experience in the realm of robotics. It is a programmable robot meticulously designed to cater to both entertainment and educational purposes. With its advanced sensors, motors, and camera, it enables users to partake in a plethora of thrilling activities, including robot battles, line following, and autonomous navigation challenges.

#### **Key Features:**

**Advanced Technology**: The robot is equipped with state-of-the-art sensors, motors, and a camera, providing users with a high-tech robotics platform for exploration and experimentation.

10



**Exciting Activities:** Users can engage in various exciting activities such as robot battles, line following, and autonomous navigation challenges, fostering an environment of creativity and competition.

**Programming Interface:** Programming is a fundamental aspect of the DJI RoboMaster platform, empowering users to unlock the full potential of their robots. The platform offers a user-friendly programming interface through the RoboMaster app, featuring a graphical programming environment suitable for beginners and younger learners.

**Graphical Programming:** The RoboMaster app allows users to program their robots using block-based coding, enabling them to create custom behaviors and sequences effortlessly, even without prior programming knowledge.

**Python Support:** For more advanced users and educators seeking greater flexibility and control, the DJI RoboMaster platform supports Python programming. Python provides users with a powerful scripting environment for developing complex logic, algorithms, and integrating external libraries and hardware components.

**Dynamic Learning Experience:** Programming in the DJI RoboMaster platform offers a dynamic and engaging learning experience, empowering users to develop their coding skills, unleash their creativity, and push the boundaries of robotics technology.

# Conclusion

Unlocking creativity for young explorers in robotics is not just about teaching technical skills; it's about nurturing curiosity, fostering innovation, and empowering the next generation of problem solvers. By embracing creative teaching methods, providing hands-on learning experiences, and promoting diversity and inclusion, educators can inspire young minds to explore the boundless possibilities of robotics. As we look to the future, it is imperative that we continue to prioritize creativity in robotics education, ensuring that every young learner has the opportunity to unleash their potential and make meaningful contributions to the ever-evolving field of robotics. Together, let us cultivate a culture of creativity and exploration, shaping a future where innovation knows no bounds.



11

