

### White Paper

### Prototyping Services: Turning Ideas into Tangible Reality

By NewAgeRobots



### INTRODUCTION

The bridge between concept and creation lies in prototyping. Prototyping services breathe life into your ideas by crafting physical or digital representations of your product. This white paper explores the world of prototyping services, delving into the various methods, technologies, tools, and solutions they offer. It will equip you with the knowledge to harness the power of prototyping and transform your vision into a testable reality.



Rapid prototyping technology is a new integrated manufacturing technology involving multiple disciplines. after the 80s, with the application of computer-aided design, product modeling and design capabilities have been greatly improved, however, after the product design is completed, before mass production, samples must be made to express the design concept, to quickly obtain feedback on product design, and to evaluate and demonstrate the feasibility of product design. In today's increasingly competitive market, time is efficiency. In order to improve the competitiveness of the product market, the whole process from product development to batch production urgently needs to reduce costs and increase speed. The emergence of rapid prototyping technology has provided an effective way to solve this problem, and it has gained much attention at home and abroad.



### Types of Prototyping Methods

**Low-fidelity Prototypes:** These quick and inexpensive models, often made from paper, cardboard, or foam, focus on capturing the basic functionality and user flow.

**Mid-fidelity Prototypes:** These more refined models, constructed from materials like wood, plastic, or 3D-printed parts, provide a better understanding of user interaction and aesthetics.

**High-fidelity Prototypes:** These highly realistic models, often functional and visually appealing, are ideal for user testing and final design iterations.

**Rapid Prototyping:** This technology uses 3D printing, laser cutting, or other additive manufacturing techniques to quickly create functional prototypes.

**Virtual Prototyping:** This method utilizes computer-aided design (CAD) software to create digital prototypes that simulate product interaction and functionality.




# Technologies Used in Prototyping Services

### **3D Printing:**

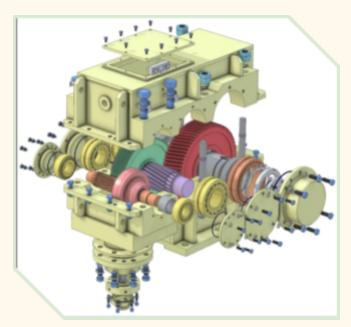
This versatile technology builds physical objects layer by layer from a digital model, enabling creation of complex geometries.

There are several types of 3D printing, which include:

Stereolithography (SLA)
Selective Laser Sintering (SLS)
Fused Deposition Modeling (FDM)
Digital Light Process (DLP)
Multi Jet Fusion (MJF)
PolyJet
Direct Metal Laser Sintering (DMLS)
Electron Beam Melting (EBM)



### **Computer-Aided Design (CAD):**



A way to digitally create 2D drawings and 3D models of real-world products before they're ever manufactured. Our high end modeling softwares allows for reconstruction and modification of the reverse-engineered design.



### **Computer-Aided Manufacturing (CAM):**

This technology translates the digital model into instructions for fabrication of new parts or products.

"the use of computer systems to plan, manage, and control the operations of a manufacturing plant through either direct or indirect computer interface with the plant's production resources".

### Virtual Reality (VR):





VR technology allows users to interact with prototypes in a simulated environment, enabling immersive user testing.

VR prototyping lets designers create immersive 3D models before building anything. Imagine walking around your product idea in VR, testing features and gathering feedback before investing in a physical prototype. It saves time, money, and helps create better products.

### **Laser Cutting and CNC Machining:**

These computer-controlled tools precisely cut and shape materials like wood, plastic, and metal for prototype creation.

Laser cutting and CNC machining are powerful tools for rapid prototyping. CNC machining utilizes computer-controlled tools to sculpt three-dimensional parts, offering more flexibility for complex geometries. Both techniques allow for quick iterations, helping bring your ideas to life faster.



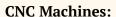



# Machines Employed in Prototyping services

#### **3D Printers:**

3D printers come in many flavors, each ideal for different prototypes. FDM printers, popular for affordability, are great for quick, basic models. SLA and SLS printers using lasers or light cure resins for smooth, highly detailed parts for testing form and fit. For complex, functional prototypes needing strength, these excel. Ultimately, the best 3D printer for your prototype depends on your desired balance of speed, cost, and precision.

We offer both plastic and metal 3d printing prototyping services.





CNC machining excels in creating functional prototypes thanks to its diverse machines. CNC Milling tackles complex shapes with multi-axis movement. Turning handles cylindrical parts. For intricate details, there's Electrical Discharge Machining (EDM). CNC routers and laser cutters offer faster prototyping for woods, plastics, and thin metals. This versatility, along with material choice, makes CNC

machining a powerful tool for bringing your ideas to life.





#### **Laser Cutters:**



Laser cutters are like high-tech scissors for prototyping. They use a powerful laser to precisely cut intricate designs from flat materials like wood, acrylic, or thin metal. This makes them ideal for quickly creating functional parts for your prototype. Imagine sketching a gear in CAD software, then having the laser cut it perfectly from plastic within minutes. This allows rapid design iterations and testing, saving time and money.

We provide laser cutting service for plastic, wood, metal upto 20 mm.

### **Electronics Fabrication Equipment:**

For electronic prototypes, soldering stations, component pick-and-place machines, and circuit board fabrication tools may be employed.

We offer SMT pick and place, AOI, soldering and pcb manufacturing facilities.






# Solutions Offered by Prototyping Services

**Rapid Prototyping:** Services can quickly create functional prototypes for early-stage development and design validation. Creates a basic version quickly to test core functionalities. Think of it as a rough sketch to validate core functions.



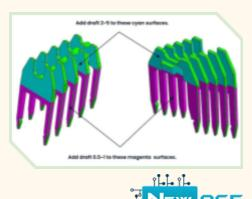
**Functional Prototyping:** These services focus on creating prototypes that mimic the final product's functionality for user testing and performance evaluation. Focuses on replicating the functionalities of the final product, allowing for a more in-depth evaluation of how it works.



**Visual Prototyping:** Prototyping services can produce aesthetically pleasing prototypes that showcase the product's look and feel. Creates a model to showcase the look and feel of the final product, ideal for getting feedback on aesthetics and user experience.



**Design for Manufacturability (DFM) Analysis:** Services can analyze prototypes to identify potential manufacturing challenges and optimize designs for efficient production. Analyzes the design for ease of manufacturing, considering factors like material selection, complexity, and assembly to ensure efficient production.



### How Prototyping Services Work (The Process)



**Client Consultation:** Discuss your concept, desired functionalities, and project goals with the prototyping service provider.

**Design and Engineering:** The service team analyzes your requirements and translates them into digital models or physical blueprints.

**Prototype Fabrication:** Using chosen methods and technologies, the service creates the prototype.

**Revisions and Iterations:** Based on your feedback, the team can refine and iterate on the prototype until it meets your vision.

**Final Prototype Delivery:** You receive the final, tested prototype ready for further testing, presentation, or manufacturing.



# Advantages and Disadvantages

### Advantages:

**Reduced Time to Market:** Prototyping accelerates product development by allowing for early feedback and design iterations.

**Improved Design Quality:** Prototypes help identify and address potential design flaws before investing in mass production.

**Enhanced User Experience:** User testing with prototypes leads to products that cater better to user needs and preferences.

**Reduced Development Costs:** Catching design issues early through prototyping minimizes costly mistakes in later stages.

### Disadvantages:

**Cost:** While prototyping offers significant benefits, it can be an added expense, especially for complex projects. The cost can vary depending on the chosen method, materials, and number of iterations required.

**Time Commitment:** Developing prototypes takes time, even with rapid prototyping techniques. This needs to be factored into the overall project timeline.

**Limited Functionality:** While some prototypes can be highly functional, others may prioritize aesthetics or user flow over full functionality. This may limit their use for certain types of testing.

**Proprietary Information Disclosure:** Sharing your ideas with a prototyping service may involve some level of disclosure of proprietary information. It's important to establish Non-Disclosure Agreements (NDAs) to protect your intellectual property.



# Future Trends in Prototyping:

**Bioprinting:** This emerging technology holds promise for creating prototypes with biological materials, potentially revolutionizing fields like medicine and tissue engineering.

**Advanced Materials:** New materials with unique properties are constantly being developed, offering exciting possibilities for creating ever more functional and realistic prototypes.

**Artificial Intelligence (AI):** AI could play a role in automating aspects of the prototyping process, such as design optimization and material selection.

## Choosing a Prototyping Service Provider:

**Experience and Expertise:** Look for a service provider with experience in your specific industry and the type of prototypes you need.

**Capabilities and Technologies:** Ensure the service provider has the necessary tools and technologies to create the prototypes you envision.

**Communication and Collaboration:** Choose a provider that fosters open communication and actively collaborates with you throughout the prototyping process.

**Cost and Timeline:** Get clear quotes on costs and project timelines to ensure they align with your budget and project schedule.



### **Applications of Prototyping Services**

**Beyond Product Development:** Prototyping is not just for physical products. It can be used for developing software interfaces, user experiences, marketing materials, and even business models.

**Rapid Iteration:** Prototyping allows for quick and iterative development cycles, enabling faster innovation and adaptation to changing market demands.

By incorporating these additional sections, you can provide an even more comprehensive and informative white paper on prototyping services.

# Industries that use rapid prototyping


#### Automotive



The automotive world has many different uses for silicone products. As you drive down the road hugging the turns on your way to work, you may not realize how much of an effect rapid prototyping has had on the performance and safety of your vehicle! From seals to engine components and more, rapid prototyping has helped develop the modern automobile.



### Medical




Every day doctors, patients, and hospital staff rely on medical equipment to function properly. As technology advances and new equipment is developed, rapid prototyping helps manufacturers get products to market faster; and the faster products come to market, the quicker they are able to help doctors treat and prevent illnesses.

### Military

Rapid prototyping is often used to take a product from an idea to a finished product by making adjustments with each different stage of prototyping. This allows manufacturers to meet expectations for durability and functionality, two attributes that are extremely important in a military application. In this way, rapid prototyping helps to improve the products used on a regular basis by men and women in our armed forces.



### Aeronautics



Aeronautical accomplishments like putting a man into orbit, landing on the moon, or creating the international space station would not have been possible without the use of silicone. In fact, you might be surprised by the many uses of silicone in aeronautics. As engineers and astronauts seek to build on their accomplishments, rapid prototyping is helping them to design and develop the products of the future.



### **Telecommunications**

From concept to manufacturing, Rapid Prototyping is the most cost-effective solution for telecommunication companies. As they seek to connect the world, rapid prototyping is a key part of developing these new technologies.

### **Computers**

There's a reason that they call the technology capital of the USA "silicon valley". The name comes from the use of silicone in microchips, a basic building block of the computer. When you consider the products that you use every day, like smartphones, tablets, and laptops, you may be surprised by how much silicone is used. The next time you purchase a new computer, consider that it was probably designed and created through rapid silicone prototyping.

### Conclusion

Prototyping services are a powerful tool for turning ideas into tangible forms. By understanding the different methods, technologies, and solutions offered, you can leverage prototyping to:

Validate your product concept

Gather valuable user feedback

Improve design quality and functionality

Reduce development costs and time to market

While there are some drawbacks to consider, the advantages of prototyping often outweigh them. By carefully weighing the benefits and drawbacks and choosing the right prototyping service for your needs, you can transform your innovative ideas into successful products.

